

















1'500+

SURGEONS ATTENDING THE ANNUAL MEETING



CAPTIVATING DAYS - ONE COURSE DAY AND TWO CONGRESS DAYS



200+

SPEAKERS AND LEADING EXPERTS IN THE VARIOUS FIELDS OF SURGERY



**2**4

**COURSES OFFERED DURING THE COURSE DAY** 



BASE ORGANISATIONS ARE TAKING PART IN THE ANNUAL MEETING



CHANCE FOR A UNIQUE EXPERIENCE TO BOOST YOUR CAREER

#### **INTRODUCTION**

# WELCOME THE SCS -SWISS COLLEGE OF SURGEONS ANNUAL MEETING 2024

Under the theme BALANCING TRADITION AND FUTURE, the Swiss College of Surgeons (SCS), together with its seven base organisations, will hold the SCS ANNUAL MEETING 2024 in Davos. The congress will again consist of one course day (Wednesday, 29 May 2024) and two congress days (Thursday, 30 May 2024 and Friday, 31 May 2024).

The wave of technological progress in the field of surgery has introduced new challenges and we are thrilled to share that an outstanding group of speakers will explore this discourse with you. Join us for a comprehensive three-day conference and discover breakthrough procedures, ignite your passion for innovation, and connect with pioneers in the field.

The congress will feature proven formats with new content, such as Industry Innovation Sessions, activities in the new SCS Lounge, and the Champions League (now on Wednesday evening!). The social programme ensures moments of sociability as well as sports.



**Prof. Dr. med. Dieter Hahnloser**President Congress
President SCS

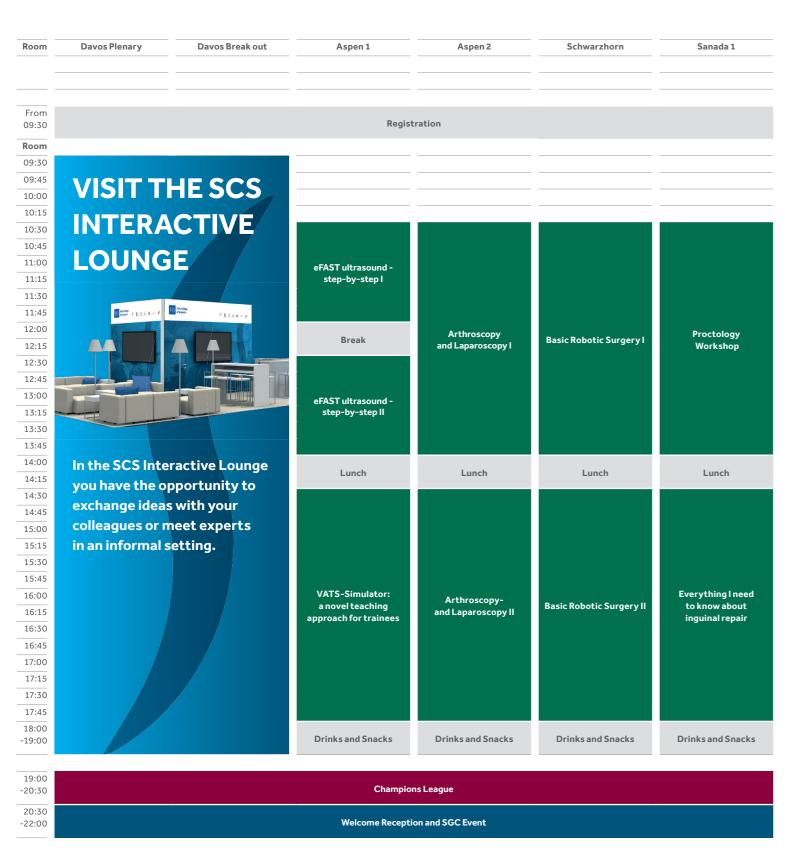


PD Dr. med. Franco Gambazzi Co-President Congress President SGT

# SCIENTIFIC PROGRAMME WEDNESDAY, 29. MAY 2024

Exhibition Opening Hours

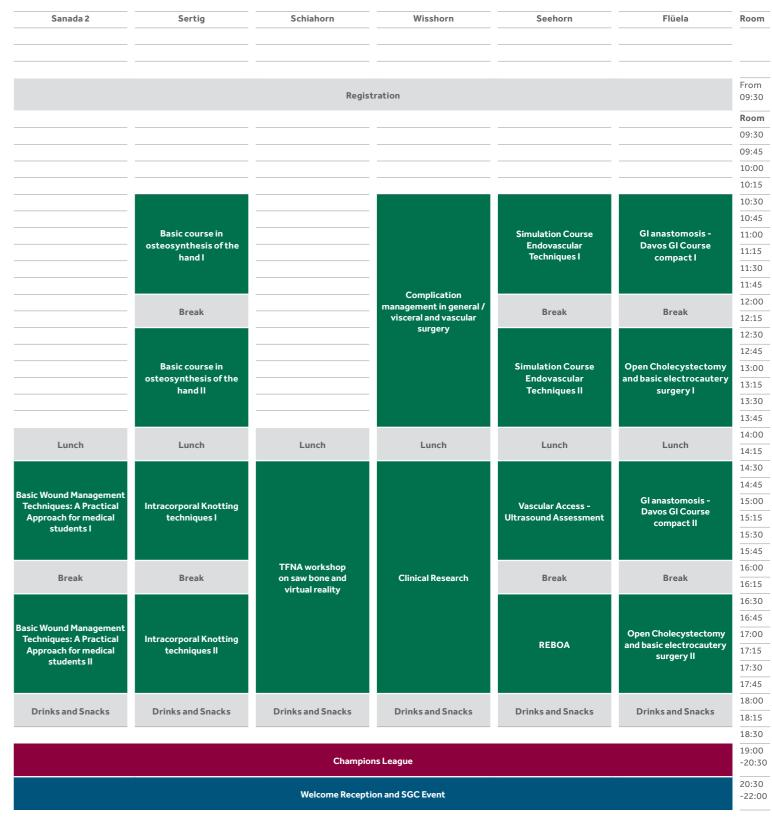
The exhibition is officially open to attendees as follows: Wednesday, May 29, 2024, 08:00 AM – 07:00 PM (Drinks and Snacks from 6:00 PM at the SCS-Lounge)



# SCIENTIFIC PROGRAMME WEDNESDAY, 29. MAY 2024

**Exhibition Opening Hou** 

The exhibition is officially open to attendees as follows: Wednesday, May 29, 2024, 08:00 AM - 07:00 PM (Drinks and Snacks from 6:00 PM at the SCS-Lounge)



# SCIENTIFIC PROGRAMME THURSDAY, 30. MAY 2024


Exhibition Opening Hours

The exhibition is officially open to attendees as follows: Thursday, May 30, 2024, 08:00 AM – 05:00 PM

# SCIENTIFIC PROGRAMME THURSDAY, 30. MAY 2024

**Exhibition Opening Hours** 

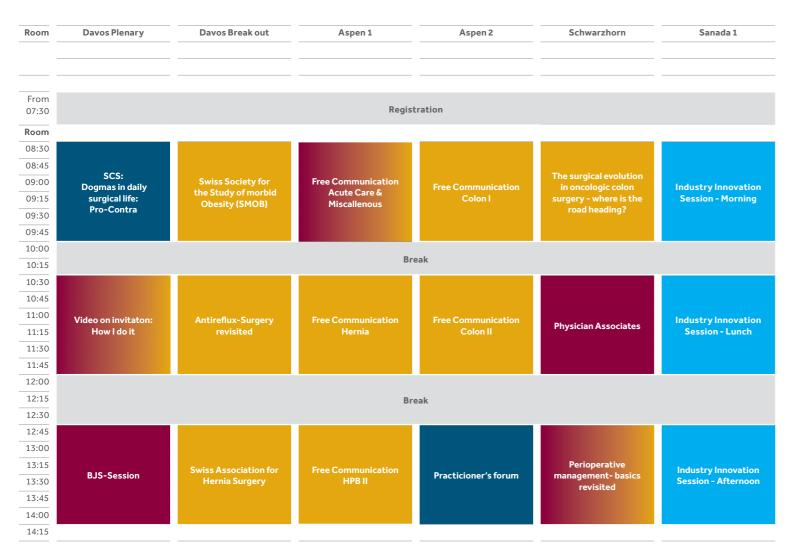
The exhibition is officially open to attendees as follows: Thursday, May 30, 2024, 08:00 AM - 05:00 PM



# SCIENTIFIC PROGRAMME FRIDAY, 31. MAY 2024

#### **Exhibition Opening Hours**

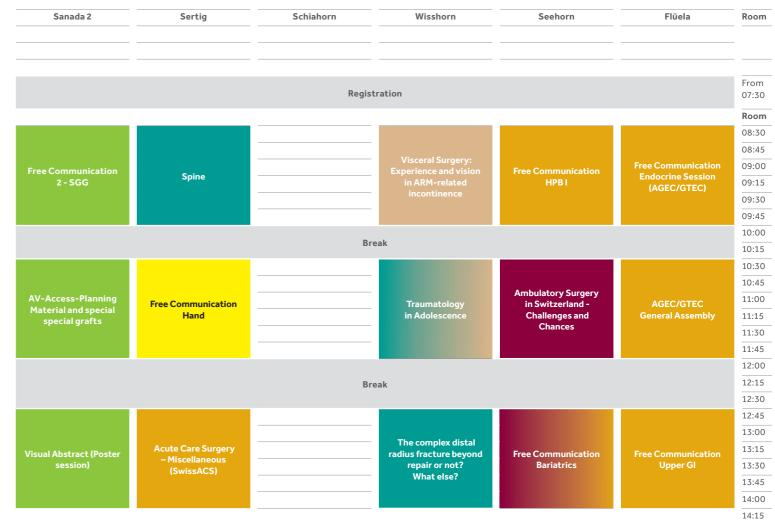
The exhibition is officially open to attendees as follows: Friday, May 31, 2024, 08:00 AM – 03:00 PM



# SCIENTIFIC PROGRAMME FRIDAY, 31. MAY 2024

**Exhibition Opening Hours** 

The exhibition is officially open to attendees as follows: Friday, May 31, 2024, 08:00 AM – 03:00 PM



The Swiss College of Surgeons, its base organisations, and sponsors, are pleased to offer various courses young surgeons.

Please register for the courses as soon as possible, the number of places is limited.

The following courses are offered:

#### 10:30 - 14:00

#### Arthroscopy and Laparoscopy I

#### Aspen 1



This basic course will introduce you to laparoscopic and arthroscopic surgery training on mixed-reality simulators. While for both techniques eye-hand coordination and triangulation are the main manual skills, patient positioning and trocar positions can be trained as well.

Your skills will be tested at the beginning of the course, and you will see at the end how much you progressed over the course. Teams of 2 work on both, the laparoscopic and the arthroscopy simulator and thanks to the patient model and the real instrument team training will enhance the learning. Medical instructors for the specialty guide you through the programs.

Language:

**English** 

Price: CHF 100.-

#### 10:30 - 14:00

#### Basic course in osteosynthesis of the hand I



Basic course on osteosynthesis of the fingers and metacarpal region.



Languages:

**English, German** 

Price: CHF 100.-

#### 10:30 – 14:00 Basic Robotic Surgery Course I

#### Schwarzhorn



We provide a basic course of robotic surgery for surgeons who are new to robotic surgery. We will teach you basic skills on robotic simulators adapting to the level of the trainee. The participants will exercise to gain familiarity with the movements of instruments, camera control, needle handling, knot tying and anastomosis.

#### Learning objectives:

- Exercises to gain familiarity with camera control and depth perception
- Movement of instruments, dissections, and needle handling
- Knot tying and anastomosis

#### Languages:

English, German, French

Price: CHF 100.-

#### 10:30 - 14:00

#### Complication management in general / visceral and vascular surgery

#### Wisshorn

In surgery, every second a complication can occur. It is all about being able to control bleeding, prevent leakage and being familiar with techniques of suturing and sealing. During this course you will learn how to reconstruct defects, apply patches, seal suture lines, and prevent leakage. Besides Hands-on Training we will train strategies on complication and blood management.

#### Language:

#### German



Price: CHF 100.-

# COURSE DAY WEDNESDAY, 29. MAY 2024

#### 10:30 - 12:00

#### eFAST ultrasound - step-by-step I

#### Aspen 1



Ultrasound is important in the evaluation of severely injured patients. In this workshop participants will learn how to perform the eFAST (Focused Assessment with Sonography in Trauma) under supervision of experienced tutors.

Participants without ultrasound knowledge are also welcome.

#### Learning objectives:

- Participants will learn how to perform a proper eFAST exam
- Participants will correctly interpret ultrasound results
- Participants will list important artifacts in ultrasound

#### Languages:

English, German, French

Price: CHF 100.-

#### 10:30 - 12:00

#### Gl anastomosis - Davos Gl Course compact I

#### Flüela



Participants will train different anastomotic techniques, such as linear and circular stapler anastomoses, including small bowel anastomosis, colorectal anastomosis and esophagojejunal anastomosis.

After a theoretical part with video presentations, the practical part includes exercises of anastomosis on porcine and synthetic intestines under supervision of experienced instructors, allowing a realistic experience for stapling anastomosis.

Set-up of the courses is similar to the annual DAVOS GI course. In small groups of two participants, this course aims for optimal exposition.

Languages:

**English, German** 

Medtronic Johnson & Johnson

Price: CHF 100.-

#### 10:30 - 14:00

#### Proctology Workshop

#### Sanada 1



This masterclass aims to teach basic principles of management of 2 proctological diseases during the course

- 1. Anal fissure
- 2. Anal fistula

#### Each section will be divided into:

- Anatomy
- Etiology
- Classification
- Management
- Surgical management
- How do I do it video?
- Cases discussion

#### Learning objectives

- Improve knowledge of anal fissure
- Improve knowledge of anal fistula
- Surgical treatment of anal fistula

#### Language:

#### English

#### Price: CHF 70.-

#### 10:30 - 12:00

#### Simulation Course Endovascular Techniques I

#### Seehorn





To obtain technical skills in aortic and iliac endovascular procedures only hands-on training, suitable for all training levels in vascular surgery

Please contact Dr. Simone Hofer (simone.hofer(@ksgr.ch) before registering for this course, to ensure that the course is suitable for you.

Registration can be done here: https://scs-congress.ch/2024/registration

#### Language:

#### **English, German**

#### **Price: Free**

Register now! Register now!

# COURSE DAY WEDNESDAY, 29. MAY 2024

#### 12:30 - 14:00

#### Basic course in osteosynthesis of the hand II

Sertig

Basic course on osteosynthesis of the fingers and metacarpal region.



Languages:

**English** 

Price: CHF 100.-

#### 12:30 - 14:00

#### eFAST ultrasound - step-by-step II

## Aspen 1



Ultrasound is important in the evaluation of severely injured patients. In this workshop participants will learn how to perform the eFAST (Focused Assessment with Sonography in Trauma) under supervision of experienced tutors.

Participants without ultrasound knowledge are also welcome.

#### Learning objectives:

- Participants will learn how to perform a proper eFAST exam
- Participants will correctly interpret ultrasound results
- Participants will list important artifacts in ultrasound

Languages:

English, German, French

Price: CHF 100.-

#### 12:30 - 14:00

#### Open Cholecystectomy and basic electrocautery surgery I

#### Flüela



This course covers the principles of electrocautery for hemostasis on liver tissue and for using the cautery device to separate the gallbladder from the liver bed. The handling and dangers of electrocautery as well as tips and tricks for cholecystectomy are highlighted.

After a theoretical part on cautery, all participants will perform a cholecystectomy under supervision of experienced instructors on a pig liver. In small groups of two participants, this course aims for optimal exposition to train cholecystectomy.

Languages:

English, German



Price: CHF 100.-

#### 12:30 - 14:00

#### Simulation Course Endovascular Techniques II

#### Seehorn

Learing objective:



To obtain technical skills in aortic and iliac endovascular procedures only hands-on training, suitable for all training levels in vascular surgery

Please contact Dr. Simone Hofer (simone.hofer@ksgr.ch) before registering for this course, to ensure that the course is suitable for you.

Registration can be done here: https://scs-congress.ch/2024/registration

#### Language:

#### **English, German**

**Price: Free** 

#### 14:30 - 18:00

#### **Arthroscopy and Laparoscopy II**

#### Aspen 2



This basic course will introduce you to laparoscopic and arthroscopic surgery training on mixed-reality simulators. While for both techniques eye-hand coordination and triangulation are the main manual skills, patient positioning and trocar positions can be trained as well.

Your skills will be tested at the beginning of the course, and you will see at the end how much you progressed over the course. Teams of 2 work on both, the laparoscopic and the arthroscopy simulator and thanks to the patient model and the real instrument team training will enhance the learning. Medical instructors for the specialty guide you through the programs.

#### Language:

#### **English**

Price: CHF 100.-

Register now!

# COURSE DAY WEDNESDAY, 29. MAY 2024

#### 14:30 - 18:00

#### Basic Robotic Surgery Course II

#### Schwarzhorn



We provide a basic course of robotic surgery for surgeons who are new to robotic surgery. We will teach you basic skills on robotic simulators adapting to the level of the trainee. The participants will exercise to gain familiarity with the movements of instruments, camera control, needle handling, knot tying and anastomosis.

#### Learning objectives:

- $\bullet$  Exercises to gain familiarity with camera control and depth perception
- Movement of instruments, dissections, and needle handling
- Knot tying and anastomosis

#### Languages:

#### English, German, French

Price: CHF 100.-

#### 14:30 - 16:00

# Basic Wound Management Techniques: A Practical Approach for medical students I

#### Sanada 2



In this practical course on wound management, students will be introduced to the essential fundamentals of asepsis, with an emphasis on infection prevention. They will learn to master basic suturing techniques, including the simple stitch, to effectively close wounds and promote optimal healing.

Additionally, students will be trained in the safe and effective administration of local anesthesia to the skin, ensuring adequate pain relief for patients while minimizing complications.

This course will provide students with the practical skills necessary to effectively manage wounds in various medical settings, while ensuring patient safety and well-being.

#### Language:

#### **English**

#### Free

#### 14:30 - 18:00

#### **Clinical Research**

#### Wisshorn



Clinical research is part of the work of a surgical trainee and conducting a proper literature search is useful for everyone practicing evidence-based surgery. The key elements of clinical research and conduct of a systematic literature search are included in the SCS course.

#### Language:

#### **English**

Price: CHF 70.-

#### 14:30 - 18:00

#### Everything I need to know about inguinal repair

#### Sanada 1



Discussion of daily business hernia surgery including techniques, tips and tricks, complications, and emergency surgery in small groups of max. 12 people per expert. All four groups rotate to all four experts in the field. Experts will discuss cases with you and you are invited to bring your own cases.

## SGC S C

#### Learning objectives:

- Which type of technique for which kind of inguinal hernia should I use
- How to manage complications after open, laparoscopic or robotic operations
- The future of hernia repair: robotic, laparoscopic and open surgery.

#### Languages:

#### English, German, French

Price: CHF 70.-

# COURSE DAY WEDNESDAY, 29. MAY 2024

#### 14:30 - 16:00

#### GI anastomosis - Davos GI Course compact II

#### Flüela



Participants will train different anastomotic techniques, such as linear and circular stapler anastomoses, including small bowel anastomosis, colorectal anastomosis and esophagojejunal anastomosis.

After a theoretical part with video presentations, the practical part includes exercises of anastomosis on porcine and synthetic intestines under supervision of experienced instructors, allowing a realistic experience for stapling anastomosis.

Set-up of the courses is similar to the annual DAVOS GI course. In small groups of two participants, this course aims for optimal exposition.

Languages:

**English, German** 

Medtronic Johnson&Johnson

Price: CHF 100.-

#### 14:30 - 16:00

#### Intracorporal Knotting techniques I

#### Sertig



Trainees will learn principles of laparoscopic suturing and knot tying (including needle handling, guiding the needle through the tissue, working with limited space, suture handling and knot tying). Hereby, the surgical sliding knot will be presented and trained. A minimal surgical training of 2 years is highly recommended for this course.

#### Learning objectives:

- Exercises to gain familiarity with camera control and depth perception
- Movement of instruments, dissections, and needle handling
- Knot tying and anastomosis

#### Languages:

#### **English, German**

Price: CHF 100.-

#### 14:30 - 18:00

#### TFNA workshop on saw bone and virtual reality

#### Schiahorn

Saw Bone Workshop & Virtual Reality with the TFNA Proximal Femur Nailing System. Participants will implant a TFNA with the original instruments on a saw bone model. The same surgery will then be performed in a virtual reality environment.

#### Learning objectives:

- TFNA indications for short and long nails, with blade and screw option
- Learn and apply the feature and benefits of the Implant and Instruments
- Learn indication and benefit for an Implant augmentation with Traumacem

#### Language:

#### **English**

# Johnson&Johnson

Price: CHF 100.-

#### 14:30 - 16:00

#### Vascular Access - Ultrasound Assessment

#### Seehorn



Besides technical skills ideal planning is key in vascular access surgery. Especially patients with compromised arterial and venous vessels benefit from vascular ultrasound. This non-invasive imaging method helps in decision-making pre-, intra-, and postoperatively. This is a hands-on course with ultrasound assessment of the arteries and veins of the arm.

#### Learning objectives:

- Vascular ultrasound assessment
- $\bullet$  Vascular anatomy of the upper extremity
- Planning and decision making for vascular access surgery

#### Languages:

#### English, German

Price: CHF 100.-

Register now! Register now!

# **COURSE DAY WEDNESDAY, 29. MAY 2024**

#### 14:30 - 18:00

#### VATS-Simulator: a novel teaching approach for trainees

#### Aspen 1



Thoracic surgery has significantly switched over the past 10 years from an exclusively open to a good majority of minimal invasive surgery. This change in paradigm has created a new challenge in the training of young surgeons.

Here, using different models, we provide a course that can adapt to the level of the trainee. Using our simulators, it is possible to provide basic training such as the use of the instruments and orientation in the thoracic cavity, training for moderately simple procedures like wedge resections or simple vessel dissection and finally training of more advanced procedures such as a complete lobectomy.

Language:

**English** 

Johnson&Johnson

Price: CHF 100.-

#### 16:30 - 18:00

# Basic Wound Management Techniques: A Practical Approach for medical

#### Sanada 2



In this practical course on wound management, students will be introduced to the essential fundamentals of asepsis, with an emphasis on infection prevention. They will learn to master basic suturing techniques, including the simple stitch, to effectively close wounds and promote optimal healing.

Additionally, students will be trained in the safe and effective administration of local anesthesia to the skin, ensuring adequate pain relief for patients while minimizing complications.

This course will provide students with the practical skills necessary to effectively manage wounds in various medical settings, while ensuring patient safety and well-being.

Language:

#### **English**

Free

#### 16:30 - 18:00

#### Intracorporal Knotting techniques II

#### Sertig



Trainees will learn principles of laparoscopic suturing and knot tying (including needle handling, guiding the needle through the tissue, working with limited space, suture handling and knot tying). Hereby, the surgical sliding knot will be presented and trained. A minimal surgical training of 2 years is highly recommended for this course.

#### Learning objectives:

- Exercises to gain familiarity with camera control and depth perception
- Movement of instruments, dissections, and needle handling
- Knot tying and anastomosis

#### Languages:

#### English, German

Price: CHF 100.-

#### 16:30 - 18:00

#### Open Cholecystectomy and basic electrocautery surgery II

#### Flüela



This course covers the principles of electrocautery for hemostasis on liver tissue and for using the cautery device to separate the gallbladder from the liver bed. The handling and dangers of electrocautery as well as tips and tricks for cholecystectomy are highlighted.

After a theoretical part on cautery, all participants will perform a cholecystectomy under supervision of experienced instructors on a pig liver. In small groups of two participants, this course aims for optimal exposition to train cholecystectomy.

#### Languages:

**English, German** 





Price: CHF 100.-

Register now! Register now!

# **CONGRESS DAY THURSDAY, 30. MAY 2024**

#### 16:30 - 18:00 **REBOA**

#### Seehorn



Resuscitative Endovascular Balloon Occlusion of the Aorta (REBOA) is life-saving procedure in patients with massive bleeding, e.g., in patients with ruptured infrarenal aneurysms. It involves the insertion of a balloon into the aorta, via a femoral access approach, that is subsequently inflated to provide hemostasis. A standardized algorithm is key for successful REBOA. In this course REBOA is explained in detail.

Participants can practice REBOA using a REBOA model and a simulator, where REBOA and EVAR (endovascular aortic repair) can be trained in a patient with a ruptured infrarenal aortic aneurysm and hemodynamic instability.

#### Learning objectives:

- To get to know REBOA and to know the essential steps.
- To know the pitfalls in REBOA.
- To be able to perform REBOA.

#### Language:

#### **English**

Price: CHF 100.-

#### 08:30 - 10:00

#### Practical radiation protection in surgery

#### Schwarzhorn



Practical application today is so diverse that one should not generalise when giving instructions. Of course, there are clearly defined basic rules, especially for organisation. However, the practical working techniques of the various medical disciplines should always be taken into account. Radiation protection can and must be partly subject-, application- or even person-related.

#### Languages:

#### English, German

Price: CHF 100.-

#### 12:45 - 14:15

#### **Fokuskurs OP-Management**

## Aspen 2



This interdisciplinary SGC session focuses on the nursing staff of the operating room but is open for all medical personal working in the operating room. Several short talks will lead to a discussion with the speakers and the audience. The course will be offered in German only but will be offered in French in 2025.

You may register for this course here: https://scs-congress.ch/2024/registration. Choose the category "OP-Personal & Physician Assistant" and proceed with the registration.

#### Languages:

#### German

Price: CHF 100.-

#### 14:45 - 16:15

#### **Fokuskurs OP-Management**

# Aspen 2



This interdisciplinary SGC session focuses on the nursing staff of the operating room but is open for all medical personal working in the operating room. Several short talks will lead to a discussion with the speakers and the audience. The course will be offered in German only but will be offered in French in 2025.

You may register for this course here: https://scs-congress.ch/2024/registration. Choose the category "OP-Personal & Physician Assistant" and proceed with the registration.

#### Languages:

#### German

#### Price: CHF 100.-



# Ein ideales Duo auch für schwieriges Terrain Neue Laser und Lichtleiter für die Proktologie und Phlebologie

Innovative Lasertherapien für die Behandlung von Krampfadern (ELVeS®) und Hämorrhoiden (LHP®) sowie Anal- und Steißbeinfisteln (FiLaC® und SiLaC®): ambulant, sicher, schmerzarm, schnelle Rekonvaleszenz.

Un duo idéal même pour les terrains difficiles Nouveaux lasers et fibres optiques pour la proctologie et la phlébologie

Thérapies laser innovantes pour le traitement des varices (ELVeS®) et des hémorroïdes (LHP®) ainsi que des fistules anales et coccygiennes (FiLaC® et SiLaC®): ambulatoire, sûr, peu douloureux, convalescence rapide.



biolitec Schweiz GmbH

Tel.: +41 55 555 30 20 Sihleggstrasse 23 8832 Wollerau, Switzerland



## **HIGHLIGHTS**



# **CHAMPIONS LEAGUE**

3 Teams - 3 Cases - 1 Winner. Who will win the coveted Champions League trophy in 2024?



# **MAIN STAGE**

Top notch presentations and discussions around «Artificial Intelligence in Surgery», on Thursday, May 30, in the Davos Plenary room.

# 40000

# **SCS INTERACTIVE LOUNGE**

Exchange ideas with your colleagues or meet experts in an informal setting in the SCS Interactive Lounge.



# Wir danken allen Ärztinnen und Ärzten, die Tag für Tag zur Wiedereingliederung von Verunfallten beitragen.



Unser Dank gilt den kompetenten Ärztinnen und Ärzten und dem engagierten Pflegepersonal, aber auch den Arbeitgebern und den Betroffenen selber. Denn ihnen allen ist es zu verdanken, dass immer mehr Menschen nach einem Unfall wieder in ihr gewohntes Leben zurückkehren können. Nähere Informationen über das Case Management der Suva unter www.suva.ch/unfall.



# SCIENTIFIC PROGRAMME WEDNESDAY, 29. MAY 2024

# **WELCOME RECEPTION & SGC-EVENT**

Like last year, the SCS – SWISS COLLEGE OF SURGEONS ANNUAL MEETING 2024 will officially kick off with the Welcome Reception.

This year, the congress will be inaugurated following the Champions League on Wednesday, 29 May 2024. We are excited to gather at the Welcome Reception and SGC-Event to celebrate the start of the congress and listen to the opening speech from the presidency.

The SGC and the SCS invite you to meet in a relaxed and friendly setting, offering an opportunity to connect with friends, senior physicians and mentors for networking and engaging conversations. Drinks and food will be gladly offered to you.

#### **LOCATION**

Plenar Saal Davos Congress Centre Talstrasse 49a 7270 Davos Platz

#### TIME

From 20:30

#### **COSTS**

Participation in the Welcome Reception and the SGC-Event is covered by the registration fee.

#### **REGISTRATION**

To attend the Welcome Reception, please register through the congress registration.

Register now!

# PARTICIPANTS AT THE CONGRESS

The SCS Annual Meeting is intended for the following groups of professionals:

- Swiss Surgeons
- Operating Room Staff
- Physician Assistants

#### PARTICIPATING BASE ORGANISATIONS



SGC

www.sgc-ssc.ch



**SGG** 

www.wissvasc.ch



**SGT** 

www.thoraxchirurgie.ch



GH

www.swisshandsurgery.ch



SGKC

www.sgkc-sscp.ch



STS

www.swiss-trauma-society.ch



**SGVC** 

www.viszeralchirurgie.ch

#### **VISUAL ABSTRACT WALK**

Be sure to be part of the Visual Abstract Walk in the Industry Exhibition on Thursday, 30 May 2024 from 14:15 to 14:15. A list of all the Visual Abstracts can be found here: https://scs-congress.ch/2024/programme/visual-abstracts

# HIRSLANDEN INNOVATION SESSION

Wir freuen uns, Sie an der «Hirslanden Innovation Session» mit **Prof. Dr. med. Jan Schmidt am Donnerstag, 30. Mai 2024 um 10.30 Uhr im Saal Sanada 1** im Erdgeschoss begrüssen zu dürfen (Vortragssprache: **Deutsch**).

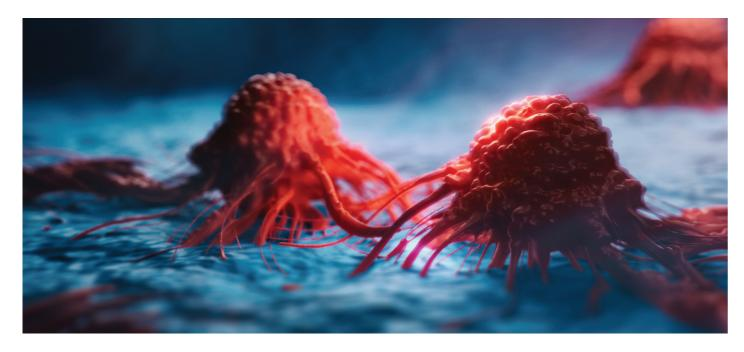
Folgende Themen werden behandelt:

- Prävention potentiell tödlicher Komplikationen nach Pankreaschirurgie durch Einsatz von Spüldrainagen
- HIPANC-002: Gezielter Einsatz von Chemotherapeutika beim metastasierten Pankreaskarzinom mittels molekularer und Organoid-basierter Chemosensitivitätstestung

Nous nous réjouissons de vous accueillir à la « Hirslanden Innovation Session » avec le **Prof. Dr med. Jan Schmidt le jeudi 30 mai 2024 à 10 h 30 dans la salle Sanada 1** au rez-de-chaussée ( langue de présentation : **allemand** ).

Les thémes suivants seront traités :

- Prévention des complications potentiellement mortelles après une chirurgie du pancréas grâce à l'utilisation de drains d'irrigation
- HIPANC-002 : Utilisation ciblée d'agents chimiothérapeutiques dans le cancer du pancréas métastasé grâce à des tests de chimiosensibilité moléculaires et organoïdes



# HIRSLANDEN PART OF THE MEDICLINIC GROUP

### **SCS RUN**

On Thursday, May 30, 2024, we will gather at 6:00 a.m. at the Congress Center Davos for the EVENT RUN. We will kick off the day together with a light run.

#### **TRAINER**

Lorenz Ineichen Gilles Nève

#### **DISTANCE**

5.2 km

#### **SURFACE**

Road

#### PLACE, DATE AND TIME

Davos Congress Centre Talstrasse 49a 7270 Davos Platz

Thursday, 30 May 2024, 06:00 a.m.

#### **COSTS**

Participation in the run is covered by the registration fee.

#### **REGISTRATION**

To participate in the SCS Run, please register trough the congress registration.

Register now!



# GENERAL INFORMATION



**30. MAY 2024 | SCHATZALP** 

Experience the fascination of Thomas Mann's «Zauberberg» and the latest TV series "Davos 1917", a captivating historical spy series which reveals the secrets and intrigues of the First World War combined with the picturesque backdrop of the Schatzalp.

Let yourself be whisked away to a mysterious era where every scene is steeped in the rich history and charm of the Swiss Alps.

Experience an unforgettable evening at the **Surgeons' Night 2024.** We are looking forward to welcome you to the apéro in the lobby at 7:30 pm. Afterwards, you will be spoiled with a three-course meal by the Hotel Schatzalp's talented chefs. After dinner, the Award Ceremony will take place and a soirée awaits you in the hotel lobby, where you can dance the night away to live music and mingle with other guests in the timeless charm of the Schatzalp.

Don't pass up the opportunity to partake in this exclusive event. Secure your spot at the Surgeons' Night now and relish a night filled with glamour, entertainment, and unforgettable memories at Schatzalp Davos.

## Location

Schatzalp CH-7270 Davos Platz

#### **Date**

Thursday, 30 May 2024

#### Time

07:30 p.m. to approx. 02:00 a.m.

#### Cost

CHF 120 per person

#### Registration

To attend the Surgeons' Night, please register trough the congress registration.

#### DATE

29 05 2024 - 31 05 2024

#### **VENUE**

Davos Congress Centre Talstrasse 49a 7270 Davos Platz

#### **CERTIFICATION AND CREDITS**

SGC: 20 Credits / SGG: 12 Credits / SGH\* / SGKC\* /
SGT\* / SGNOR: 6 CREDITS / SGPMR: 8 Credits / SWISS
ORTHOPAEDICS: 16 Credits / SWISS PLASTIC SURGERY\*

\* credits requested

#### **CANCELLATION**

For cancellations up to and including April 16 2024, a cancellation fee of CHF 50.00 will be charged. In case of cancellations after April 17, 2024, as well as absences without prior cancellation, the congress fee will not be refunded and remains owed.

**ADMINISTRATIVE ORGANISATION** 

Lorenz Ineichen, M.A. HSG and

Dr. sc. med. Gilles Nève

#### **CONGRESS FEES**

	until 16.04.2024	from 17.04.2024	from 07.05.2024 online and on site
Members	CHF 165.00	CHF 275.00	CHF 330.00
Non-members	CHF 330.00	CHF 420.00	CHF 500.00
Residents	CHF 80.00	CHF100.00	CHF 140.00
Medical students	CHF 40.00	CHF 40.00	CHF 40.00

Management:

**Sponsoring:** 

Beatrice Schnee

www.medworld.ch

www.medworld.ch

Registration:

Nicola Schuler

#### **PRESENTING LANGUAGE**

English (There will be no simultaneous translation.)

#### LANGUAGES OF THE PRESENTATION SLIDES

The slides must be written in English.

#### **HOTEL BOOKINGS**

Book your hotel room online. We recommend that you reserve your hotel room in advance.

» Hotel reservation

#### **HOW TO ARRIVE**

Please refer to the information available on the Davos Congress website.

» Davos Congress

#### **SCIENTIFIC BOARD**

Committee of the base organisations













Medworld AG, Sennweidstrasse 46, 6312 Steinhausen

Phone: +41 41 748 23 00, E-mail: info@scs-congress.ch

Medworld AG, Sennweidstrasse 46, 6312 Steinhausen

Phone: +41 41 748 23 00, E-mail: info@scs-congress.ch

**Register Now!** 





Register now!

## THANK YOU TO OUR SPONSORS **AND EXHIBITORS**



#### **MAIN SPONSORS**

# Medtronic

Medtronic Schweiz AG, Münchenbuchsee



Johnson & Johnson AG, Zug

#### **SPONSORS AND EXHIBITORS**

Anklin AG, Reinach BL

Arthrex Swiss AG, Belp

**ARTIVION, Hechingen** 

ATLS Switzerland, Aarau

B. Braun Medical AG, Sempach

Becton Dickinson AG, Allschwil

biolitec Schweiz GmbH, Wollerau

BK Medical Schweiz GmbH, Zug

Burkart Medizintechnik AG, Beromünster

Corza Medical GmbH, Zürich

**DACH medical group,** Schindellegi

DCI-GmbH, Kiel

digitalXray AG, Niederscherli

**Distalmotion SA, Epalinges** 

**Duomed Swiss AG, Schenkon** 

**Duxomed SA, Morges** 

Elanus Medical AG, Gipf-Oberfrick

Erbe Swiss AG, Oberohringen

Europrisme Medical Groupe, Obernai / France

FEHLING INSTRUMENTS GmbH & Co. KG, Karlstein

FUJIFILM Healthcare Europe Holding AG, Steinhausen

Fumedica AG, Muri

Gribi AG, Belp

Hirslanden AG, Glattpark

idConsulting GmbH, Wollerau

ibita GmbH, Oberuzwil

inomed Medizintechnik AG, St. Gallen

IVF Hartmann AG, Neuhausen am Rheinfall Johnson & Johnson AG, Zug

KCI Medical GmbH, Rüschlikon

Laubscher & Co. AG, Hölstein

Lexington Medical Schweiz AG, Wollerau

Lohmann & Rauscher AG, St. Gallen

medicalsol ag, Wohlen

Mediconsult AG, Roggwil

MEDITREND SA, Grancia

Medtronic Schweiz AG, Münchenbuchsee

Mercy Ships Schweiz, Belp

MICRO-MEDICAL Instrumente GmbH, Senftenberg

Mölnlycke Health Care, Schlieren

Mussler Medical Supply, Morges

Olympus Schweiz AG, Wallisellen

**OPED AG, Steinhausen** 

Optec AG, Wetzikon

Piota Medical SA, Givisiez

PROVAS AG, Wallisellen

**REY MÉDICAL SA, Plan-les-Ouates** 

Scanatron AG, Affoltern am Albis

SUVA, Luzern

Teleflex Medical GmbH, Belp

Viatris Pharma GmbH, Steinhausen